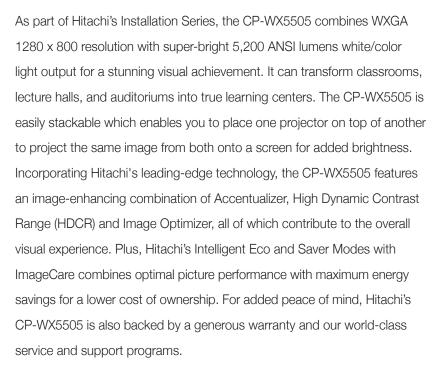
## CP-WX5505 LCD Projector



Technology advanced perfect for classrooms and corporate boardrooms.



Key Features WXGA 1280 x 800 resolution 5,200 ANSI lumens white/color output 10000:1 contrast ratio 4,000 hours lamp life (Standard mode) 6,000 hours lamp life (Eco mode)\* 10,000 hours hybrid filter\*\* **Seamless Design** Edge Blending & Warping HDCR / Accentualizer / Image Optimizer **Convenient Networking / Wireless** Capability **Smart Device Control HDBaseT** HDMI-Out



CP-WX5505


## UNIQUE FEATURES

#### Accentualizer

Hitachi original technology makes pictures look more real by enhancing sharpness, gloss and shade to make pictures as clear as pictures on a flat-panel device. You can also adjust the effects by three levels according to your surroundings so that the colors of projected images are the actual

colors of the objects they represent.







#### **DICOM®** Simulation Mode

The DICOM (Digital Imaging and Communications in Medicine) Simulation Mode projects grayscale images which approximate DICOM Part 14 specifications. This mode is ideal for viewing grayscale medical images, such as X-rays, for training and educational purposes.

The projectors have a DICOM (Digital Imaging and Communications in Medicine) Simulation Mode. This mode simulates the DICOM standard, which is a standard applicable to digital communications in medicine, and is useful for displaying medical images such as X-rays. These projectors are not medical devices and are not compliant with the DICOM standard, and neither the projector nor the DICOM Simulation Mode should be



used for medical diagnosis. Comparison photos are simulations.

## Edae Blendina

Projectors are equipped with the Edge Blending function that achieves the seamless projection of one image using multiple projectors. The 5000 series

comes with various blending functions that meet the level users are looking for.



Instant blending: Easily perform blending processing without the use of any special equipment.

Automatic blending: Use a camera and quickly perform high precision blending processing automatically. Requires installation of a specialized application to your computer.



Instant Blending

Automatic Blending

#### Warping

Warping is possible from your computer by using the specialized application. Projection is possible on spherical surfaces and surfaces with corners, as well as conventional flat screens.











Soherical object



Comer wal

## HDCR (High Dynamic Contrast Range)

When average projectors are used in bright rooms, the darker colors of an image deteriorate and images become unclear. Using this function, blurred images caused by room lighting or outside light sources are corrected, and an effect similar to increasing contrast occurs. This results in clear images even in bright rooms.





#### **Image Optimizer**

The Image Optimizer automatically adjusts HDCR and Accentualizer to improve visibility as lamp brightness dims over time.





#### **Picture by Picture and Picture in Picture**

Images from two input signals at the same time. Picture by Picture (P by P) enables you to compare two images side by side. Picture in Picture (P in P) P by P mod P in P mod

enables you to display one image within another image. These functions are handy when you need to compare two sets of data or other material.





HI0448-02/16-Rev.2 All specifications subject to change without notice. 3LCD and the 3LCD logo are registered trademarks of the Seiko Epson Corporation. Part and the Second of the registered in advertisence on the Series Epison Corporation. (Pad and IPhone are registered trademarks of Apple Inc., registered in the U.S. and other countries @2016 Hitachi America, Ltd. All Rights Reserved.



## **STANDARD FEATURES**

**Easily Stackable:** Using the lens shift and the perfect fit you can easily stack two units for two times the light output.

**V/H Lens Shift:** For ease of installation, V/H Lens Shift allows you to move the image without having to physically move the projector

**HDMI-Out:** When sharing content on multiple screens by multiple projectors, HDMI-Out is used to bring the content signal from one projector to another.

#### Network Control, Maintenance and Security:

Embedded networking gives you the ability to manage and control multiple projectors over your LAN. Features include scheduling of events, centralized reporting, image transfer and e-mail alerts for reactive and routine maintenance.

**Perfect Fit:** Enables the user to adjust individual corners and sides independent of one another. Perfect Fit provides vertical and horizontal digital correction of either barrel or pin cushion distortions. This feature helps correct geometric and complicated distortions. Perfect Fit allows the projected image to fit correctly to the screen quickly and easily.

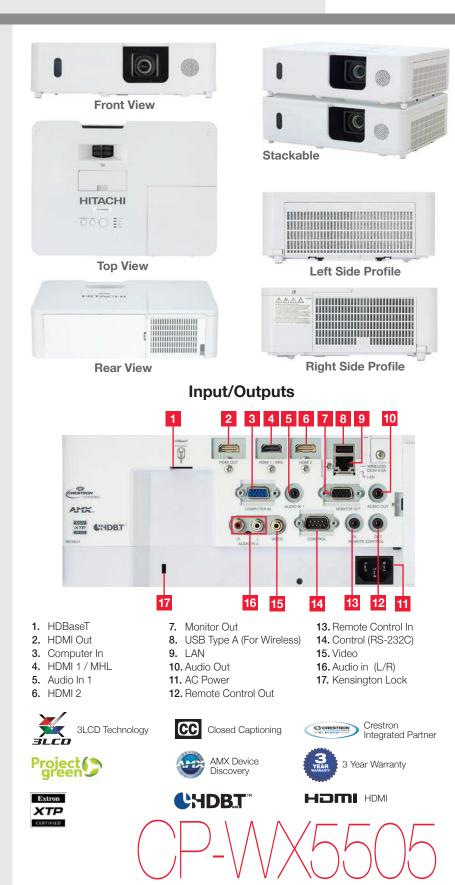
**Picture Shift:** Enables the user to fit or align contents to the screen by shifting the content area vertically.

**PJMessenger:** PJMessenger function allows you to send and display text messages and audio alerts on your networked projectors. It is an easy and efficient way to send announcements out to multiple units.

## Projector Quick Connection App For Mobile

**Devices:** Our iOS application offers full projector control and also provides the capability to display photos, document files and web site contents. Available for iPad®, iPhone® and Android devices. Works over your LAN via your RJ-45 port or via an optional USBWL11N wireless adapter.

Wireless Presentation Compatible: Connect the projector to a a computer or your network using the optional USB wireless adapter (part number USBWL11N). The adapter supports IEEE802.11b/g and the latest 11n.



HI0448-02/16-Rev.2 All specifications subject to change without notice. 3LCD and the 3LCD logo are registered trademarks of the Seiko Epson Corporation. iPad and iPhone are registered trademarks of Apple Inc., registered in the U.S. and other countries. ©2016 Hitachi America, Ltd. All Rights Reserved.

#### Hitachi Australia Pty. Ltd.

Toll Free: 1800 HITACHI • Email: dps@hitachi.com.au Web: www.hitachi.com.au/dps



# CP-WX5505 LCD Projector

HIT/		
Inspire	the N	ext

Accessories and	l Lenses	
Supplied Accessories	Remote control, power cord, computer cable, AA batteries x2, lens cover, adapter cover, security label, user's manual CD, user's manual, application CD	
Optional Accessories	Wireless adapter (USBWL11N), Wired remote HL03131	
Replacement Parts		
Lamp	DT01931	
Remote Control	HL03037	
Filter	UX41161	

#### **Projection Throw Chart** (In Meters and Inches)

Screen Size 16:10		Throw Distance	
Diagonal	Width	Min	Max
0.76m (30")	0.64m (25")	0.81m (32")	1.37m (54")
1.52m (60")	1.30m (51")	1.75m (69")	2.87m (113")
2.03m (80")	1.73m (68")	2.36m (93")	3.86m (152")
2.54m (100")	2.16m (85")	2.97m (117")	4.85m (191")
5.08m (200")	4.32m (170")	6.02m (237")	9.78m (385")
7.62m (300")	6.45m (254")	9.09m (358")	14.73m (580")

Throw Ratio: 1.4 - 2.3 : 1 (distance : width)

Spec	cifications	
	Projection Technology	3LCD, 3 chip technology
	Resolution	WXGA 1280 x 800
	White Light Output	5,200 ANSI lumens
	Color Light Output	5,200 ANSI lumens
S C	Colors	16.7 million colors
Display	Aspect Ratio	Native 16:10 / 4:3, 14:9 and 16:9 compatible
ö	Contrast Ratio	10000 : 1 (using active IRIS)
	Throw Ratio (distance : width)	1.4 - 2.3 : 1
	Focus Distance	32" - 580"
	Display Size	30" - 300"
_	Lens	F = 1.65 - 2.15, x 1.6 manual zoom, focus & lens shift
tior	Lamp Wattage	300W
Lens & Operation	Expected Lamp Life*	Approximately 4,000 hours (standard mode) 6,000 hours (Eco mode)
<u>م</u>	Expected Filter Life**	Approximately 10,000 hours
sue	Speaker Output	16W
Ľ	Keystone	H and V: +/- 30°
	Computer	VGA, SVGA, XGA, WXGA, WXGA+/SXGA/SXGA+/WSXGA+/ UXGA/WUXGA, MAC 16"
E.	H-Sync	15 kHz - 106 kHz
tibi	V-Sync	50 Hz - 120 Hz
Compatibility	Composite Video	NTSC, NTSC4.43, PAL, PAL-M, -N, SECAM
no.	Component Video	480i, 480p, 576i, 720p, 1080i, 1080p
0	HDMI	480i, 480p, 576i, 720p, 1080i, 1080p, Computer signal TMDS clock 27 MHz - 150 MHz
	Digital Input	HDMI x 2, HDBaseT x 1
	Digital Input HDMI Output	
		HDMI x 2, HDBaseT x 1
	HDMI Output	HDMI x 2, HDBaseT x 1 HDMI x 1
	HDMI Output Computer Input	HDMI x 2, HDBaseT x 1 HDMI x 1 15-pin mini D-sub x 1
S	HDMI Output Computer Input Computer Monitor Output	HDMI x 2, HDBaseT x 1 HDMI x 1 15-pin mini D-sub x 1
tors	HDMI Output Computer Input Computer Monitor Output Video Input	HDMI x 2, HDBaseT x 1 HDMI x 1 15-pin mini D-sub x 1 15-pin mini D-sub x 1
nectors	HDMI Output Computer Input Computer Monitor Output Video Input S-Video	HDMI x 2, HDBaseT x 1 HDMI x 1 15-pin mini D-sub x 1 15-pin mini D-sub x 1 N/A
onnectors	HDMI Output Computer Input Computer Monitor Output Video Input S-Video Composite Video	HDMI x 2, HDBaseT x 1 HDMI x 1 15-pin mini D-sub x 1 15-pin mini D-sub x 1 N/A RCA jack x 1
Connectors	HDMI Output Computer Input Computer Monitor Output Video Input S-Video Composite Video Component Video	HDMI x 2, HDBaseT x 1 HDMI x 1 15-pin mini D-sub x 1 15-pin mini D-sub x 1 N/A RCA jack x 1 15-pin mini D-sub x 1 (shared with computer In 1)
Connectors	HDMI Output Computer Input Computer Monitor Output Video Input S-Video Composite Video Component Video Audio Input	HDMI x 2, HDBaseT x 1 HDMI x 1 15-pin mini D-sub x 1 15-pin mini D-sub x 1 N/A RCA jack x 1 15-pin mini D-sub x 1 (shared with computer In 1) 3.5 mm stereo mini jack x 1, RCA jack (L/R) x 1
Connectors	HDMI Output Computer Input Computer Monitor Output Video Input S-Video Composite Video Component Video Audio Input Audio Output	HDMI x 2, HDBaseT x 1 HDMI x 1 15-pin mini D-sub x 1 15-pin mini D-sub x 1 N/A RCA jack x 1 15-pin mini D-sub x 1 (shared with computer In 1) 3.5 mm stereo mini jack x 1, RCA jack (L/R) x 1 3.5 mm stereo mini jack x 1 RJ-45 port (10 base-T / 100 base-TX)
Connectors	HDMI Output Computer Input Computer Monitor Output Video Input S-Video Composite Video Component Video Audio Input Audio Output Network LAN Wired	HDMI x 2, HDBaseT x 1 HDMI x 1 15-pin mini D-sub x 1 15-pin mini D-sub x 1 N/A RCA jack x 1 15-pin mini D-sub x 1 (shared with computer In 1) 3.5 mm stereo mini jack x 1, RCA jack (L/R) x 1 3.5 mm stereo mini jack x 1 RJ-45 port (10 base-T / 100 base-TX)
Connectors	HDMI Output Computer Input Computer Monitor Output Video Input S-Video Composite Video Component Video Audio Input Audio Output Network LAN Wireless	HDMI x 2, HDBaseT x 1 HDMI x 1 15-pin mini D-sub x 1 15-pin mini D-sub x 1 N/A RCA jack x 1 15-pin mini D-sub x 1 (shared with computer In 1) 3.5 mm stereo mini jack x 1, RCA jack (L/R) x 1 3.5 mm stereo mini jack x 1 RJ-45 port (10 base-T / 100 base-TX) USB-A, IEEE802.11 b/g/n - optional wireless adapter required
Connectors	HDMI Output Computer Input Computer Monitor Output Video Input S-Video Composite Video Component Video Audio Input Audio Output Network LAN Wireless HDBaseT	HDMI x 2, HDBaseT x 1 HDMI x 1 15-pin mini D-sub x 1 15-pin mini D-sub x 1 N/A RCA jack x 1 15-pin mini D-sub x 1 (shared with computer In 1) 3.5 mm stereo mini jack x 1, RCA jack (L/R) x 1 3.5 mm stereo mini jack x 1 RJ-45 port (10 base-T / 100 base-TX) USB-A, IEEE802.11 b/g/n - optional wireless adapter required RJ-45 port x 1 Type A x 1 (wireless network)
Connectors	HDMI Output Computer Input Computer Monitor Output Video Input S-Video Composite Video Component Video Audio Input Audio Output Network LAN Wireless HDBaseT USB	HDMI x 2, HDBaseT x 1 HDMI x 1 15-pin mini D-sub x 1 15-pin mini D-sub x 1 N/A RCA jack x 1 15-pin mini D-sub x 1 (shared with computer In 1) 3.5 mm stereo mini jack x 1, RCA jack (L/R) x 1 3.5 mm stereo mini jack x 1 RJ-45 port (10 base-T / 100 base-TX) USB-A, IEEE802.11 b/g/n - optional wireless adapter required RJ-45 port x 1
	HDMI Output Computer Input Computer Monitor Output Video Input S-Video Composite Video Component Video Audio Input Audio Output Network LAN Wireless HDBaseT USB Control Terminals	HDMI x 2, HDBaseT x 1 HDMI x 1 15-pin mini D-sub x 1 15-pin mini D-sub x 1 N/A RCA jack x 1 15-pin mini D-sub x 1 (shared with computer In 1) 3.5 mm stereo mini jack x 1, RCA jack (L/R) x 1 3.5 mm stereo mini jack x 1 RJ-45 port (10 base-T / 100 base-TX) USB-A, IEEE802.11 b/g/n - optional wireless adapter required RJ-45 port x 1 Type A x 1 (wireless network) 9-pin D-sub x 1 (RS-232 control)
	HDMI Output Computer Input Computer Monitor Output Video Input S-Video Composite Video Component Video Audio Input Audio Output Network LAN Wired Network LAN Wireless HDBaseT USB Control Terminals	HDMI x 2, HDBaseT x 1 HDMI x 1 15-pin mini D-sub x 1 15-pin mini D-sub x 1 N/A RCA jack x 1 15-pin mini D-sub x 1 (shared with computer In 1) 3.5 mm stereo mini jack x 1, RCA jack (L/R) x 1 3.5 mm stereo mini jack x 1 RJ-45 port (10 base-T / 100 base-TX) USB-A, IEEE802.11 b/g/n - optional wireless adapter required RJ-45 port x 1 Type A x 1 (wireless network) 9-pin D-sub x 1 (RS-232 control) AC 100-120V/220-240V, 50/60Hz
	HDMI Output Computer Input Computer Monitor Output Video Input S-Video Composite Video Component Video Audio Input Audio Output Network LAN Wired Network LAN Wireless HDBaseT USB Control Terminals Power Supply Power Consumption	HDMI x 2, HDBaseT x 1 HDMI x 1 15-pin mini D-sub x 1 15-pin mini D-sub x 1 N/A RCA jack x 1 15-pin mini D-sub x 1 (shared with computer In 1) 3.5 mm stereo mini jack x 1, RCA jack (L/R) x 1 3.5 mm stereo mini jack x 1 RJ-45 port (10 base-T / 100 base-TX) USB-A, IEEE802.11 b/g/n - optional wireless adapter required RJ-45 port x 1 Type A x 1 (wireless network) 9-pin D-sub x 1 (RS-232 control) AC 100-120V/220-240V, 50/60Hz 440W / 420W Normal mode : 0-35°C
	HDMI Output Computer Input Computer Monitor Output Video Input S-Video Composite Video Component Video Audio Input Audio Output Network LAN Wireless HDBaseT USB Control Terminals Power Supply Power Consumption Operating Temperature	HDMI x 2, HDBaseT x 1 HDMI x 1 15-pin mini D-sub x 1 15-pin mini D-sub x 1 N/A RCA jack x 1 15-pin mini D-sub x 1 (shared with computer ln 1) 3.5 mm stereo mini jack x 1, RCA jack (L/R) x 1 3.5 mm stereo mini jack x 1 RJ-45 port (10 base-T / 100 base-TX) USB-A, IEEE802.11 b/g/n - optional wireless adapter required RJ-45 port x 1 Type A x 1 (wireless network) 9-pin D-sub x 1 (RS-232 control) AC 100-120V/220-240V, 50/60Hz 440W / 420W Normal mode : 0-35°C Eco mode : 0-40°C
Ratings & Warranty Connectors	HDMI Output Computer Input Computer Monitor Output Video Input S-Video Composite Video Component Video Audio Input Audio Output Audio Output Network LAN Wireless HDBaseT USB Control Terminals Power Supply Power Consumption Operating Temperature	HDMI x 2, HDBaseT x 1 HDMI x 1 15-pin mini D-sub x 1 15-pin mini D-sub x 1 N/A RCA jack x 1 15-pin mini D-sub x 1 3.5 mm stereo mini jack x 1, RCA jack (L/R) x 1 3.5 mm stereo mini jack x 1 RJ-45 port (10 base-T / 100 base-TX) USB-A, IEEE802.11 b/g/n - optional wireless adapter required RJ-45 port x 1 Type A x 1 (wireless network) 9-pin D-sub x 1 (RS-232 control) AC 100-120V/220-240V, 50/60Hz 440W / 420W Normal mode : 0-35°C Eco mode : 0-40°C 460x334x138mm (excluding protruding parts)

\* Actual lamp life will vary by individual lamp and based on environmental conditions, selected operating mode, user settings and usage. Hours of average lamp life specified are not guaranteed and do not constitute part of the product or lamp warranty. Lamp brightness decreases over time.
\*\* Actual filter life will vary by individual filter and based on environmental conditions, selected operating mode, user settings and usage. Hours of average filter life specified are not guaranteed and do not constitute part of the product warranty.

HI0448-02/16-Rev.2 All specifications subject to change without notice. 3LOD and the 3LOD logo are registered trademarks of the Selko Epson Corporation. iPad and iPhone are registered trademarks of Apple Inc., registered in the U.S. and other countries. ©2016 Hitachi America, Ltd. All Rights Reserved.



Hitachi Australia Pty. Ltd.

Toll Free: 1800 HITACHI • Email: dps@hitachi.com.au Web: www.hitachi.com.au/dps

